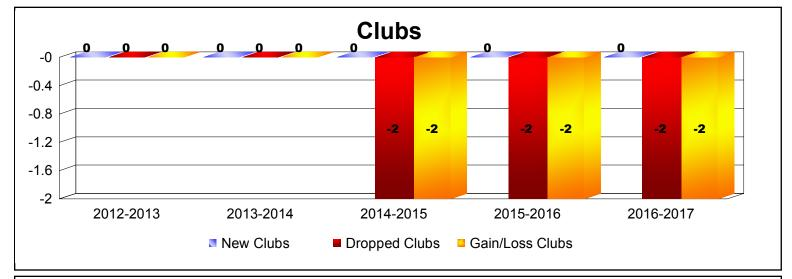
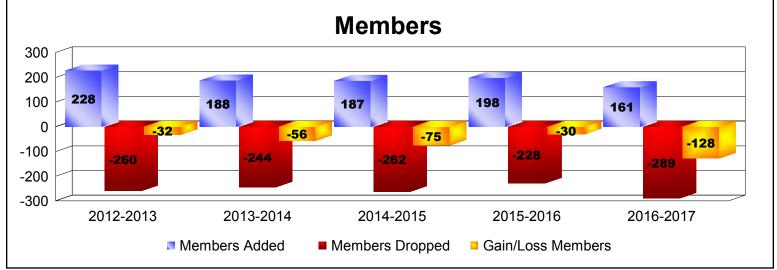
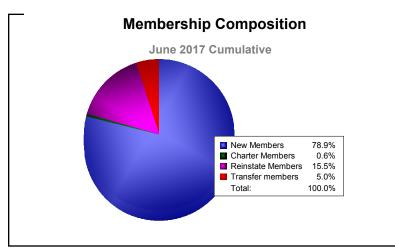
District 1 BK

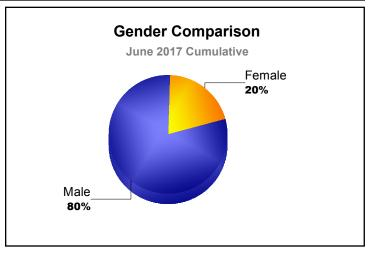
As of June 2017 Cumulative

Year	New Clubs	Dropped Clubs	Gain/ Loss Clubs	New Members	Charter Members	Reinstate Members	Transfer Members	Total Member Added	Total Members Dropped	Gain/ Loss Members
2012-2013	0	0	0	204	0	11	13	228	-260	-32
2013-2014	0	0	0	157	1	26	4	188	-244	-56
2014-2015	0	-2	-2	168	2	10	7	187	-262	-75
2015-2016	0	-2	-2	166	0	25	7	198	-228	-30
2016-2017	0	-2	-2	127	1	25	8	161	-289	-128
Average	0	-1	-1	164	1	19	8	192	-257	-64









MBR0065 Page 1 of 1 7/21/2017 12:51:36PM